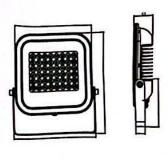

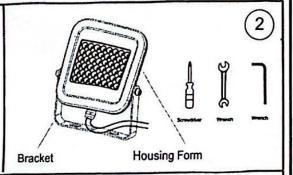
::::Cuperlight

SMD led flood light

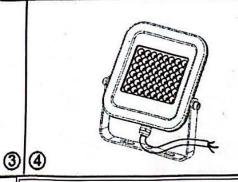
LED Power	Luminous Flux	Input Voltage	Beam Angle	IP Rate
20W	2000LM	AC85-265V	120°	65
30W	3000LM	AC85-265V	120°	65
50W	5000LM	AC85-265V	120°	65
100W	10000LM	AC85-265V	120°	65
150W	15000LM	AC85-265V	120°	65
200W	20000LM	AC85-265V	120°	65
300W	30000LM	AC85-265V	120"	65
500W	50000LM	AC85-265V	120"	65




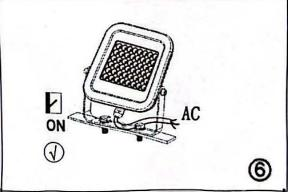












WARNING!

- 1. Cut off power before installation.
- 2. Can not be used as emergency light.
- 3. No anything else covering the products.
- 4. The environment temperature of the lamp operation is -10°C to +40°C.

